

#### Life Cycle Analysis for Direct Air Capture and Utilization

#### Innovation for Cool Earth Forum (ICEF) October 4, 2022

#### Greg Cooney Office of Fossil Energy and Carbon Management (FECM)





Adapted from CDR Primer (2021)



Fossil Energy and Carbon Management



Adapted from CDR Primer (2021)

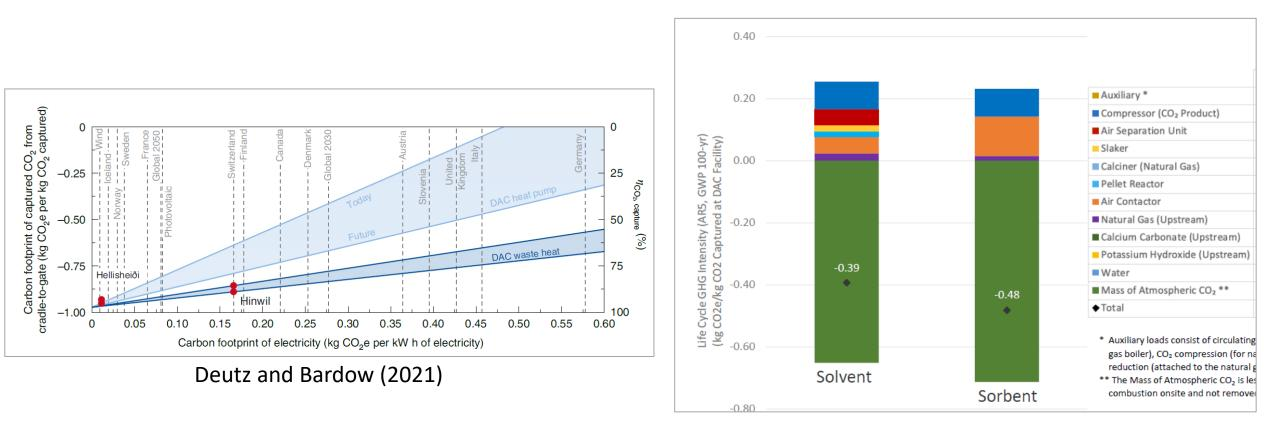




Adapted from CDR Primer (2021)



Fossil Energy and Carbon Management



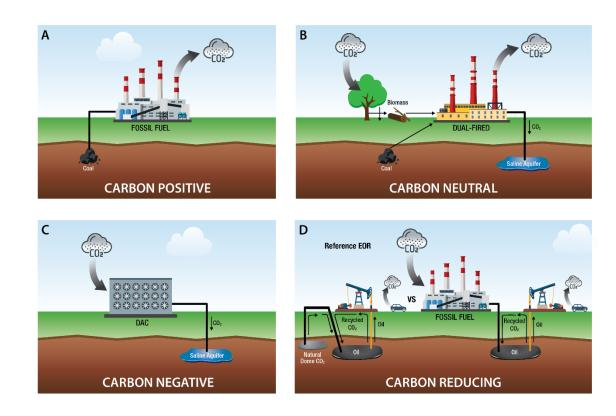
NETL (2021)



Fossil Energy and Carbon Management

## LCA can help us make sense of GHG mitigation approaches

- LCA can be used as a framework to account for the **net emissions** of proposed pathways
- It can also be used to assess potential tradeoffs in other environmental impacts
- A carbon utilization system is likely to require more energy to produce something than incumbent system
- A **lifecycle comparison** of both systems is necessary to ensure we're not adding more carbon to the atmosphere

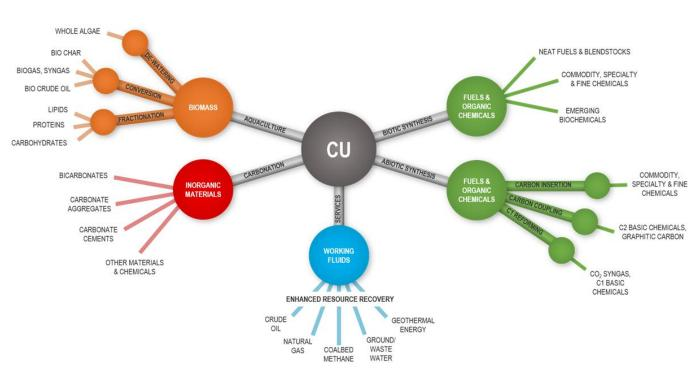


Source: NETL (2022)



## **Application of LCA to CCUS Systems**

- CO2U systems are unique in that they combine two sectors (CO2 source and CO2U product)
- Variety of sources and uses make assessment complex
- Comparison of integrated system to combination of systems that yield the same function
- Consistent LCA approaches are necessary to ensure comparability for robust decision making

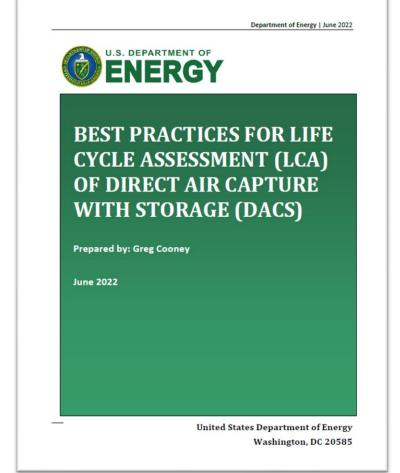


# While standards exist, there are key subjective elements that require consideration when applying LCA to DAC + Utilization

- Clarity and consistency in functional unit
- System boundary definition
- Negative emissions accounting
- LCI data consistency/representativeness
- Temporal dynamics for removal and emissions
- Early TRL scaling uncertainty

### **DOE FECM Best Practice Document – Goals**

- Foster consistency of LCA of DACS systems to enable more complete understanding of potential impacts of CDR
- 2. Assess **sensitivity and uncertainty** in results to provide confidence in the study outcomes and potential risk envelopes for technology performance
- 3. Understand **potential tradeoffs and cobenefits** of DACS systems
- 4. Leverage **best practices** from the LCA research and practitioner community



https://www.energy.gov/fecm/best-practices-LCA-DACS



## Specificity in function is essential to ensure comparability and consistency

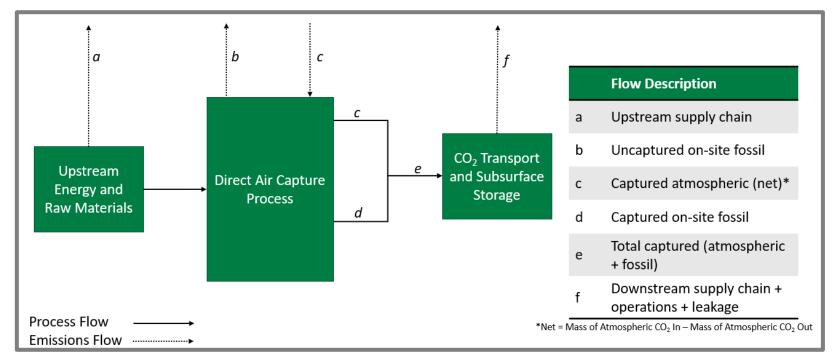
#### **Potential Functional Units**

Cradle-to-gate:

- 1. Mass of CO<sub>2</sub> captured
- 2. Mass of CO<sub>2</sub> captured from the atmosphere

Cradle-to-grave:

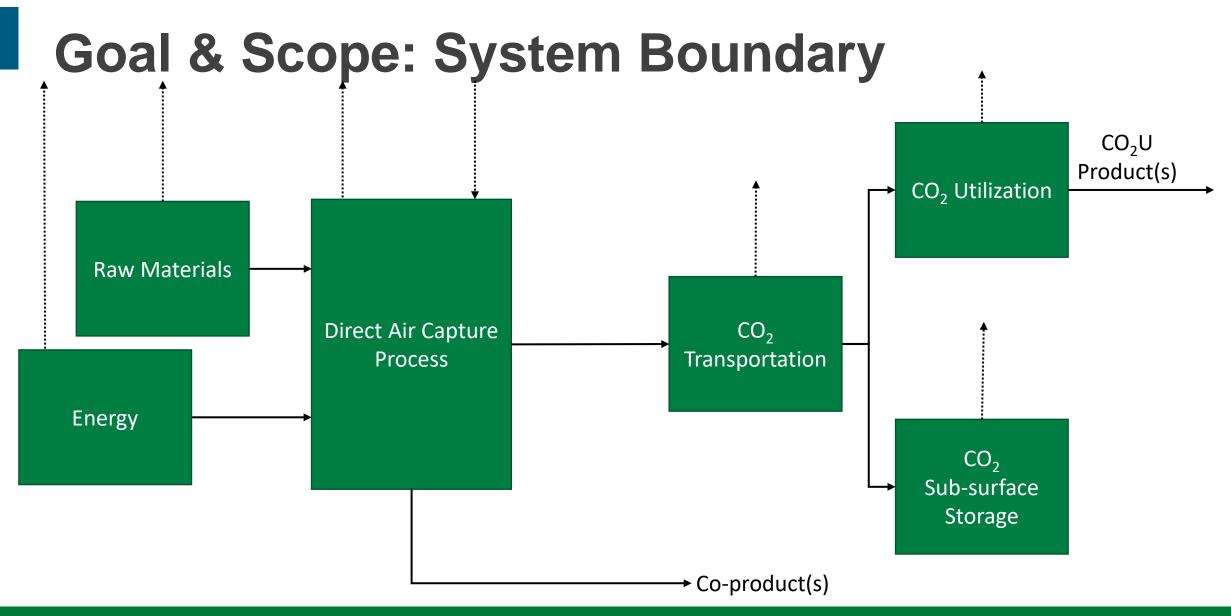
- 3. Mass of CO<sub>2</sub> captured from the atmosphere and permanently stored
- Mass of net CO<sub>2</sub>e captured from the atmosphere and permanently stored



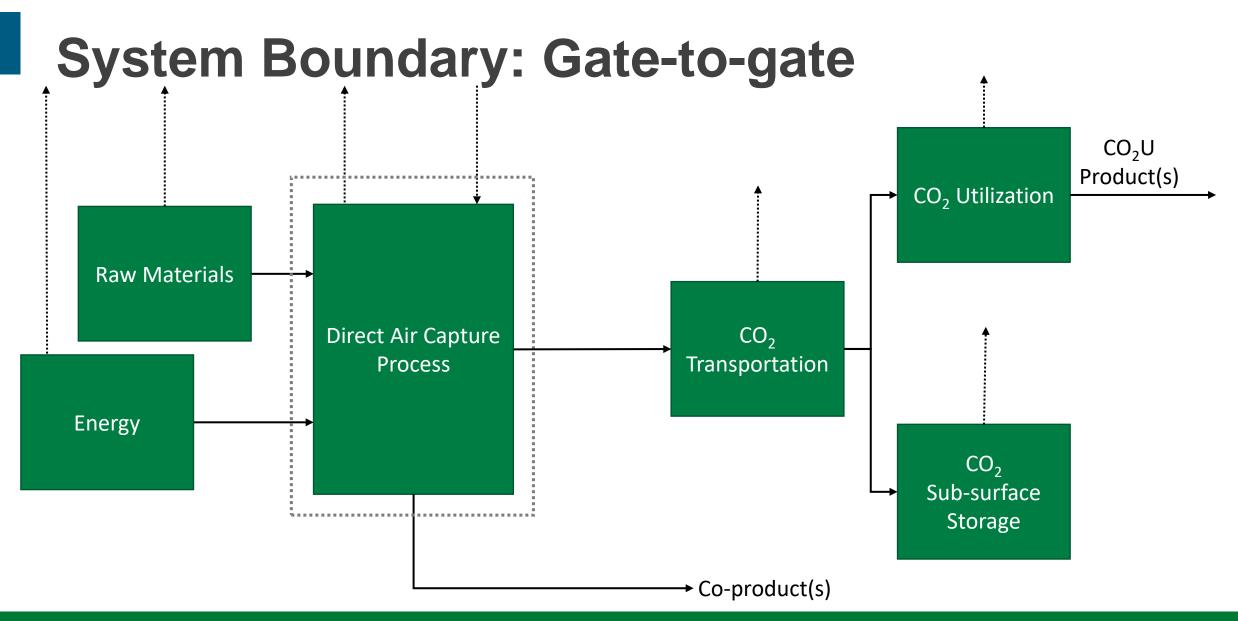
## Specificity in function is essential to ensure comparability and consistency

Functional Unit		System Boundary	Calculation (kg CO <sub>2</sub> e/FU)
1	kg CO <sub>2</sub> captured	Cradle-to-gate	c = 1 kg CO <sub>2</sub> e = $\frac{a+b-c}{c+d} = \frac{0.40+0.05-1.00}{1.00+0.50} = -0.37$
2	kg CO <sub>2</sub> captured from the atmosphere	Cradle-to-gate	c = 1 kg CO <sub>2</sub> e = $\frac{a+b-c}{c} = \frac{0.40+0.05-1.00}{1.00} = -0.55$
3	kg CO <sub>2</sub> captured from the atmosphere and permanently stored	Cradle-to-grave	c = 1 kg CO <sub>2</sub> e = $\frac{a+b-c+f}{c} = \frac{0.40+0.05-1.00+0.01}{1.00} = -0.54$
4	net kg CO <sub>2</sub> e captured from the atmosphere and permanently stored	Cradle-to-grave	Scale up factor c' = $\frac{-1}{FU \ 3 \ Result} = \frac{-1}{-0.54} = 1.85$ kg CO <sub>2</sub> e = $\frac{c'(a+b+f)-c'}{1} = \frac{0.85-1.85}{1} = -1$

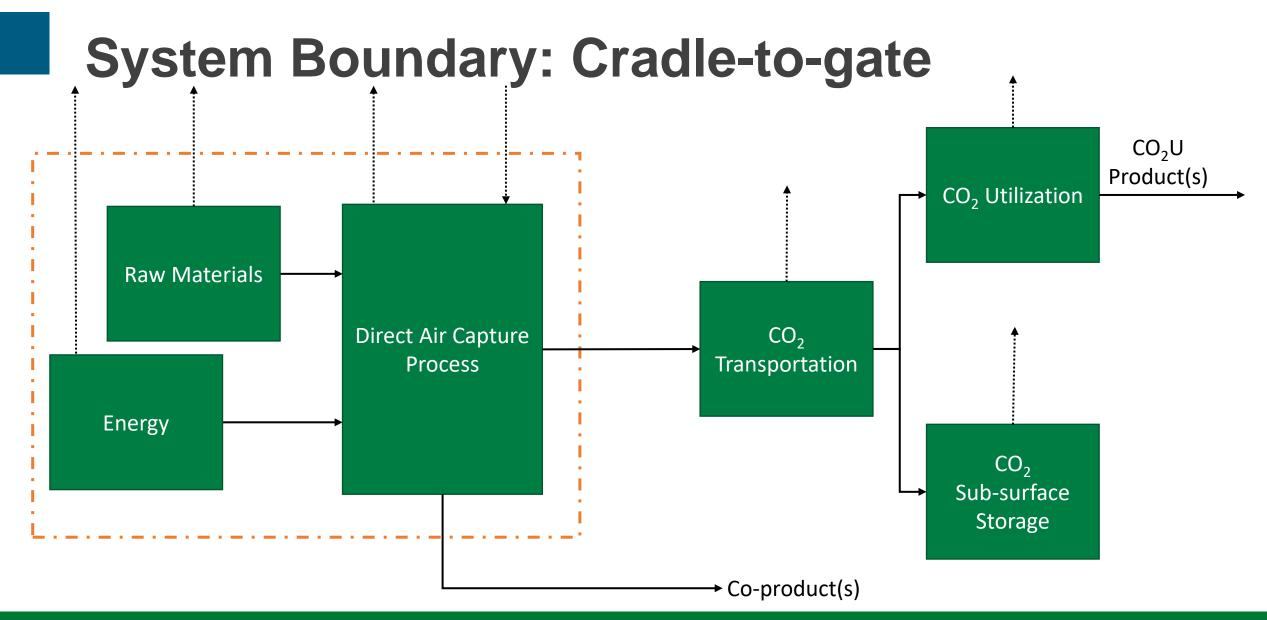






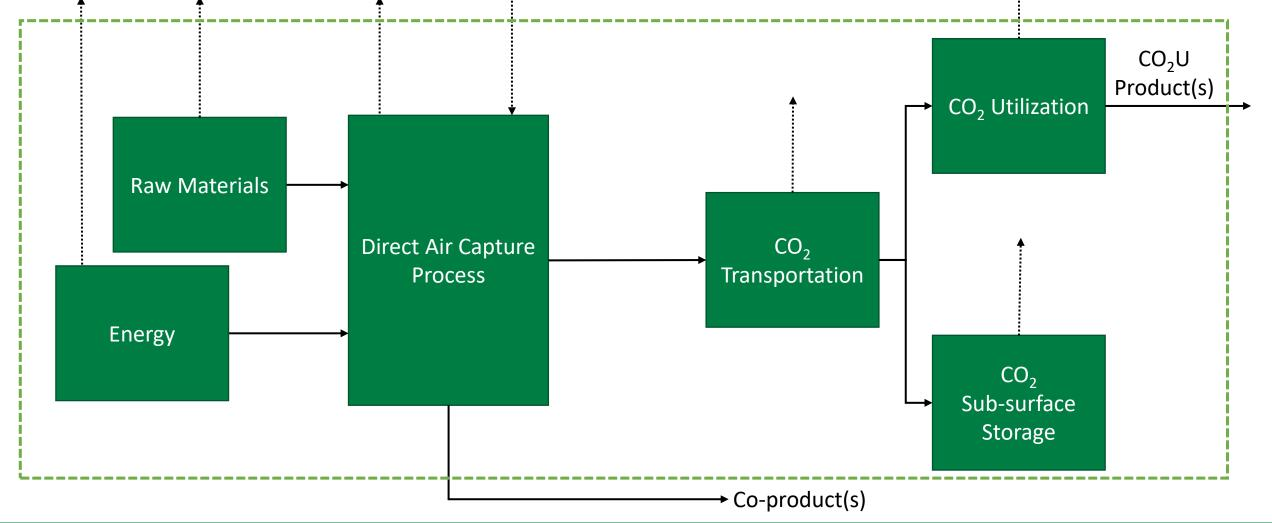






**ENERGY** Fossil Energy and Carbon Management

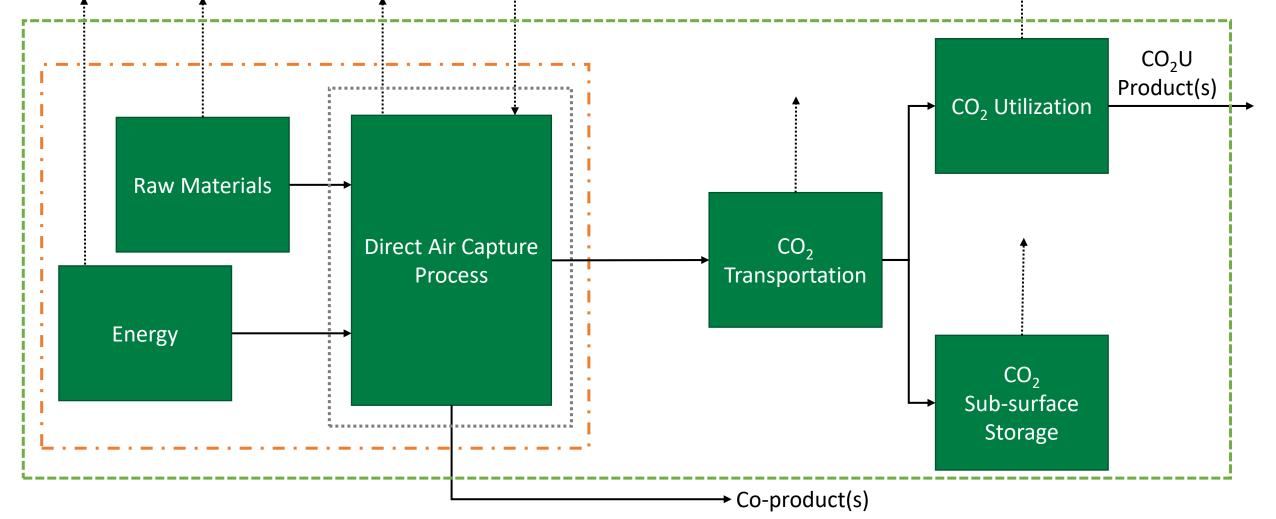
#### System Boundary: Cradle-to-grave





Fossil Energy and Carbon Management

#### **System Boundary: Comparison**





Fossil Energy and Carbon Management

### **Functional Unit and System Boundary**

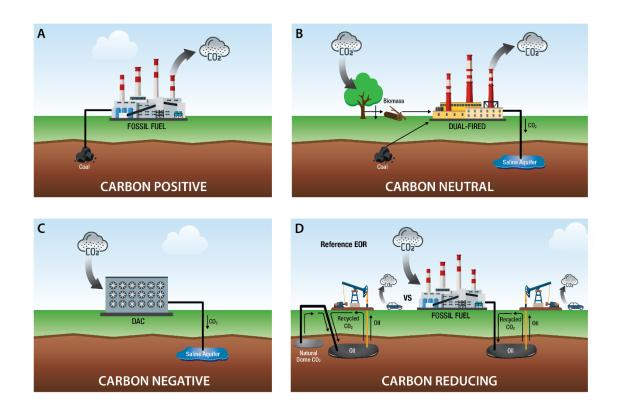
#### **DOE FECM Best Practices**

- Analyze DACS using this functional unit: Mass of CO<sub>2</sub> captured from the atmosphere and permanently stored
- $\checkmark$
- Evaluate DACS with a **cradle-to-grave boundary** to fully account for the function of the system
- For all dispositions of the captured CO2, which include utilization/conversion or EOR, the system boundary should encompass the **downstream fate of the captured CO<sub>2</sub>** as well as any associated activities
- $\checkmark$
- Depict the system boundary graphically using a **process flow diagram** to depict processes included within the analysis scope

## **Correctly interpreting negative emissions**

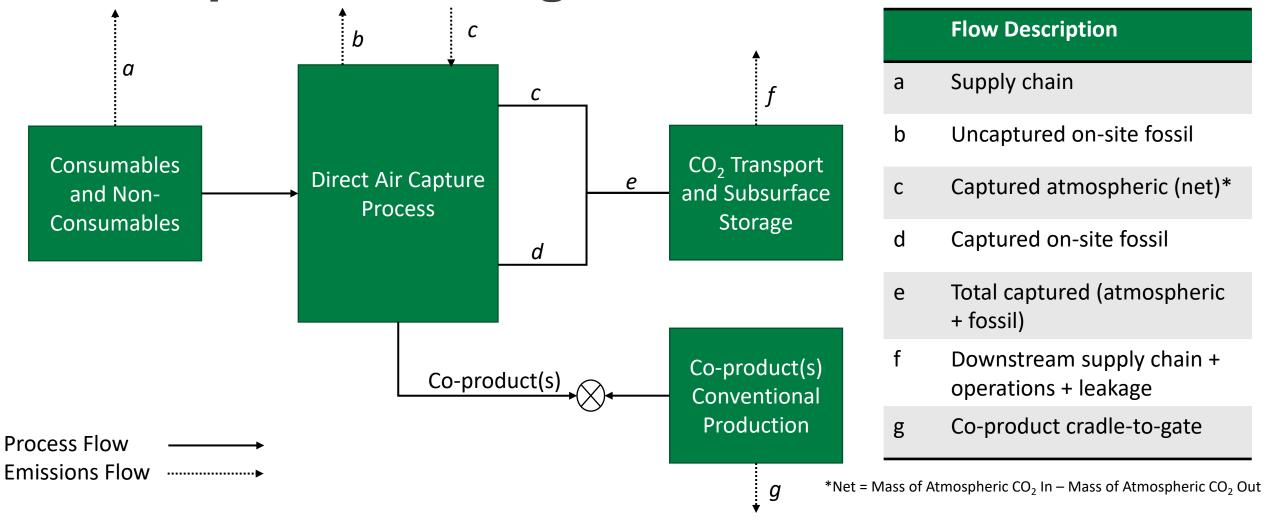
In LCA, negative emissions can arise from one of two situations:

- **1. Removal** of the emission species from an environmental compartment
- **2. Avoided** emissions associated with the production of a product by another means



Source: NETL (2022)

#### Interpretation: Negative emissions





#### Interpretation: Negative emissions

Scenario		Functional Unit	Calculation (kg CO <sub>2</sub> e/FU)
1	No Co-Products	kg atmospheric CO <sub>2</sub> captured and stored	c = 1; g = 0 kg CO <sub>2</sub> e = $\frac{a+b-c+f}{c} = \frac{0.40+0.05-1.00+0.01}{1.00} = -0.54$
2	Co-Product Accounting: Combined avoided and atmospheric removals	kg atmospheric CO <sub>2</sub> captured and stored	c = 1; g = 0.20 kg CO <sub>2</sub> e = $\frac{a+b-c+f-g}{c} = \frac{0.40+0.05-1.00+0.01-0.20}{1.00} = -0.74$
3	Co-Product Accounting: Separate avoided and atmospheric removals	kg atmospheric CO <sub>2</sub> captured and stored	c = 1; g = 0.20 removed kg CO <sub>2</sub> e = $\frac{a+b-c+f}{c} = -0.54$ avoided kg CO <sub>2</sub> e = $\frac{-g}{c} = -0.20$

### Interpretation: Negative emissions

#### **DOE FECM Best Practices**



For systems with co-products, when system expansion is used to manage multiple outputs, report **avoided emissions and atmospheric removals separately** in the results



When a DAC facility includes capture of  $CO_2$  from on-site fossil fuel combustion or other non-atmospheric  $CO_2$ , **separately report that amount** from the atmospheric  $CO_2$  captured



## **DOE/NETL CO2U LCA Guidance Toolkit**

- CO2 utilization LCA guidance and tool package for Carbon Utilization Program primary research projects
- Improving clarity and specificity of existing ISO guidance.
- Ensuring **accuracy** of LCAs developed by technical personnel who are new to the framework.
- Minimizing **effort** needed to complete LCAs.
- Participation in global harmonization community.



Toolkit available at <a href="https://netl.doe.gov/LCA/CO2U">netl.doe.gov/LCA/CO2U</a>



#### **Contributions to Global Discussion**

- The FECM/NETL LCA Team has been participating in numerous global workgroups to ensure CO2U LCA is consistent:
  - International CCU Assessment Harmonization Group
  - American Center for Life Cycle Assessment (ACLCA) and Society of Environmental Toxicology and Chemistry (SETAC) LCA of Emerging Technologies Workgroup
- The collaboration with the International CCU Assessment Harmonization Group has resulted in several peer-reviewed articles in Frontiers in Climate:
  - Life-Cycle and Techno-Economic Assessment of Early-Stage Carbon Capture and Utilization Technologies – A Discussion of Current Challenges and Best Practices
  - <u>Adapting Technology Learning Curves for Prospective Techno-</u> <u>Economic and Life Cycle Assessment of Emerging Carbon</u> <u>Capture and Utilization Pathways</u>
  - <u>Why Terminology Matters for Successful Rollout of Carbon</u> <u>Dioxide Utilization Technologies</u>


#### International CCU Assessment Harmonization Group Participants



#### **Attributional and consequential LCA**

To respond to

Attributional LCA



What part of the global environmental burdens should be assigned to the product?

> XX kg CO2-equ. etc.

**Consequential LCA** 



What is the impact of the product on the global environmental burdens?

> ZZ kg CO2-equ. etc.

> > Source: Ekvall (2019), Weidema (2012)



Fossil Energy and Carbon Management



#### Thank You gregory.cooney@hq.doe.gov

DACS LCA Best Practices: www.energy.gov/fecm/best-practices-LCA-DACS

DOE/NETL CO2U LCA Toolkit www.netl.doe.gov/lca/co2u



